

201 New Stine Road, Bakersfield, CA 93309 (661) 834-0126 Website: www.sjvc.edu

SCHOOL PERFORMANCE FACT SHEET

CALENDAR YEARS 2022 & 2023

Veterinary Assistant, Certificate of Completion - (36 Weeks)

On-time Completion Rates (Graduation Rates)

Calendar Year	Number of Students Who Began the Program	Students Available for Graduation	Number of On- Time Graduates	On-Time Completion Rate
2022	73	73	30	41%
2023	68	68	35	51%

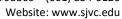
Student's Initials	: Date:			
Initial only after y	ou have had suffici	ent time to read ar	nd understand t	he information.

Students Completing Within 150% of Published Program Length

Calendar Year	Number of Students Who Began the Program	Students Available for Graduation	150% Graduates	150% Completion Rate
2022	73	73	45	62%
2023	68	68	44	65%

Student's Initials	: Date:			
Initial only after y	ou have had sufficient	t time to read and	understand t	he information.

Effective: 11/30/2024 © 2024 San Joaquin Valley College. All Right Reserved





Job Placement Rates

Calendar Year	Number of Students Who Began the Program	Number of Graduates	Graduates Available for Employment	Graduates Employed in the Field	Placement Rate % Employed in the Field
2022	73	52	51	23	45%
2023	68	46	44	19	43%

You may obtain from the institution a list of the employment positions determined to be in the field for which a student received education and training. Please refer to college catalog or program brochure.

Gainfully Employed Categories

Part-time vs. Full-Time Employment

Calendar Year	Graduate Employed in the Field 20-29 Hours Per Week	Graduates Employed in the Field at Least 30 Hours Per Week	Total Graduates Employed in the Field
2022	1	22	23
2023	1	18	19

Single Position vs. Concurrent Aggregated Position

Calendar Year	Graduate Employed in the Field in a Single Position	Graduates Employed in the Field in Concurrent Aggregated Positions	Total Graduates Employed in the Field
2022	23	0	23
2023	18	1	19

Self-Employed/Freelance Positions

Calendar Year	Graduates Employed who are Self-Employed or Working Freelance	Total Graduates Employed in the Field
2022	0	23
2023	0	19

Effective: 11/30/2024 © 2024 San Joaquin Valley College. All Right Reserved



201 New Stine Road, Bakersfield, CA 93309 (661) 834-0126 Website: www.sjvc.edu

Institutional Employment

Calendar Year	Graduates Employed in the Field who are Employed by the Institution, an Employer Owned by the Institution, or an Employer who Shares Ownership with the Institution	Total Graduates Employed in the Field
2022	0	23
2023	0	19

Student's Initials:	_ Date:
Initial only after you have h	nad sufficient time to read and understand the information.

License Examination Passage Rates

Calendar Year	Number of Graduates in Calendar Year	Number of Graduates Taking Exam	Number Who Passed First Available Exam	Number who Failed First Available Exam	Passage Rate
2022	52	N/A	N/A	N/A	N/A
2023	46	N/A	N/A	N/A	N/A

Licensure examination passage data is not available from the state agency administering the examination. We are unable to collect data from 46 graduates.

Student's Initials:	Ε	Oate:		
Initial only after y	ou have had	d sufficient time to read	and understand the inf	formation.



Salary and Wage Information

Annual Salary and Wages Reported for graduates employed in the field

Calendar Year	2022	2023
Graduates Available for Employment	51	44
Graduates Employed in Field	23	19
\$10,001 - \$15,000	0	0
\$15,001 - \$20,000	0	0
\$20,001 - \$25,000	0	0
\$25,001 - \$30,000	0	3
\$30,001 - \$35,000	0	1
\$35,001 - \$40,000	0	1
\$40,001 - \$45,000	0	0
\$45,001 - \$50,000	0	0
\$50,001 - \$55,000	0	0
\$55,001 - \$60,000	0	0
\$60,001 - \$65,000	0	0
\$65,001 - \$70,000	0	0
\$70,001 - \$75,000	0	0
\$75,001 or More	0	0
Salary Not Reported	23	14

A list of sources used to substantiate salary disclosures is available from the school. To obtain this list, please ask an institutional representative.

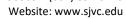
Student's	Initials	: D	ate:			
Initial only	after y	ou have had	sufficient tir	me to read a	nd understand	the information.



Cost of Educational Program

Total Charges for the program for students completing on time in 2022: \$22,015
Total charges may be higher for students that do not complete on time.
Total Charges for the program for students completing on time in 2023: \$23,359
Total charges may be higher for students that do not complete on time.

Student's Initials:	_ Date:
Initial only after you have I	had sufficient time to read and understand the information.





Federal Student Loan Debt

Calendar Year	Most recent three year cohort default rate, as reported by the United States Department of Education. 1	The percentage of enrolled students in 2023 and 2022 receiving federal student loans to pay for this program.	graduates in 2023 and 2022 who took out federal student loans to pay for this	The average amount of federal student loan debt of 2023 and 2022 graduates who took out federal student loans at this institution.
2022	0%	78%	92%	\$13,445
2023	0%	77%	89%	\$13,496

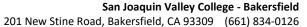
¹The percentage of students who defaulted on their federal student loans is called the Cohort Default Rate (CDR). It shows the percentage of this school's students who were more than 270 days (9 months) behind on their federal student loans within three years of when the first payment was due. This is the most recent CDR reported by the U.S. Department of Education.

Initial only after you have had sufficient time to read and	d understand the information.
This fact sheet is filed with the Bureau for Private Postsecor information you may have relating to completion rates, place passage rates, this fact sheet contains the information as careful properties.	ement rates, starting salaries, or license exam
Any questions a student may have regarding this fact sheet the institution may be directed to the Bureau for Private Pos Suite 225, Sacramento, CA 95834, www.bppe.ca.gov, toll-fr fax (916) 263-1897.	tsecondary Education at 1747 N. Market Blvd,
My signature below certifies that I have read and understand School Performance Fact Sheet was reviewed and discusse enrollment agreement.	
Student Name - Print	_
Student Signature	Date
School Official	Date Fffative 11/20/202



Definitions

- "Number of Students Who Began the Program" means the number of students who began a
 program who were scheduled to complete the program within 100% of the published program
 length within the reporting calendar year and excludes all students who cancelled during the
 cancellation period.
- "Students Available for Graduation" is the number of students who began the program minus the number of students who have died, been incarcerated, or been called to active military duty.
- "Number of On-time Graduates" is the number of students who completed the program within 100% of the published program length within the reporting calendar year.
- "On-time Completion Rate" is the number of on-time graduates divided by the number of students available for graduation.
- "150% Graduates" is the number of students who completed the program within 150% of the program length (includes on-time graduates).
- "150% Completion Rate" is the number of students who completed the program in the reported calendar year within 150% of the published program length, including on-time graduates, divided by the number of students available for graduation.
- "Graduates Available for Employment" means the number of graduates minus the number of graduates unavailable for employment.
- "Graduates Unavailable for Employment" means the graduates who, after graduation, die, become incarcerated, are called to active military duty, are international students that leave the United States or do not have a visa allowing employment in the United States, or are continuing their education in an accredited or bureau-approved postsecondary institution.
- "Graduates Employed in the Field" means graduates who beginning within six months after a
 student completes the applicable educational program are gainfully employed, whose employment
 has been reported, and for whom the institution has documented verification of employment. For
 occupations for which the state requires passing an examination, the six months period begins
 after the announcement of the examination results for the first examination available after a student
 completes an applicable educational program.
- "Placement Rate Employed in the Field" is calculated by dividing the number of graduates gainfully employed in the field by the number of graduates available for employment.
- "Number of Graduates Taking Exam" is the number of graduates who took the first available exam
 in the reported calendar year.
- "First Available Exam Date" is the date for the first available exam after a student completed a program.
- "Passage Rate" is calculated by dividing the number of graduates who passed the exam by the number of graduates who took the reported licensing exam.
- "Number Who Passed First Available Exam" is the number of graduates who took and passed the first available licensing exam after completing the program.





- "Salary" is as reported by graduate or graduate's employer.
- "No Salary Information Reported" is the number of graduates for whom, after making reasonable attempts, the school was not able to obtain salary information.

Page 8 of 9



STUDENT'S RIGHT TO CANCEL

New students have the right to cancel the enrollment agreement and obtain a refund of charges paid through attendance at the first class session, or the seventh day after enrollment, whichever is later.

Cancellation shall occur when the student gives written notice of cancellation at the address of the College shown on top of the front page of the enrollment agreement. Students can submit this written notice by mail, hand delivery, or email. The written notice of cancellation need not take any particular form and, however expressed, it is effective if it shows that the student no longer wishes to be bound by the enrollment agreement.

If the student cancels the enrollment agreement, the College will not charge institutional charges; however, the College retains the nonrefundable registration fee and may charge for equipment no returned in a timely manner in good condition.

Cancellation of this agreement can occur up to		
Student Name - Print		
Student Signature	Date	