

5380 Pirrone Road, Salida, CA 95368 (209) 543-8800 Website: www.sjvc.edu

#### SCHOOL PERFORMANCE FACT SHEET

CALENDAR YEARS 2022 & 2023

Electrical Technology, Certificate of Completion - (40 Weeks)

# **On-time Completion Rates (Graduation Rates)**

Calendar Year	Number of Students Who Began the Program	Students Available for Graduation	Number of On- Time Graduates	On-Time Completion Rate
2022	133	132	113	86%
2023	168	168	124	74%

Student's Initials	: Date:			
Initial only after y	ou have had sufficie	nt time to read and	d understand	the information.

# **Students Completing Within 150% of Published Program Length**

Calendar Year	Number of Students Who Began the Program	Students Available for Graduation	150% Graduates	150% Completion Rate
2022	133	132	119	90%
2023	168	168	145	86%

Student's Initials	s: Date:			
Initial only after v	you have had sufficien	t time to read and	l understand	the information.



#### **Job Placement Rates**

Calendar Year	Number of Students Who Began the Program	Number of Graduates	Graduates Available for Employment	Graduates Employed in the Field	Placement Rate % Employed in the Field
2022	133	125	124	91	73%
2023	168	152	149	95	64%

You may obtain from the institution a list of the employment positions determined to be in the field for which a student received education and training. Please refer to college catalog or program brochure.

### **Gainfully Employed Categories**

#### Part-time vs. Full-Time Employment

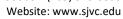
Calendar Year	Graduate Employed in the Field 20-29 Hours Per Week	Graduates Employed in the Field at Least 30 Hours Per Week	Total Graduates Employed in the Field
2022	0	91	91
2023	0	95	95

# **Single Position vs. Concurrent Aggregated Position**

Calendar Year	Graduate Employed in the Field in a Single Position	Graduates Employed in the Field in Concurrent Aggregated Positions	Total Graduates Employed in the Field
2022	91	0	91
2023	92	3	95

# **Self-Employed/Freelance Positions**

Calendar Year	Graduates Employed who are Self-Employed or Working Freelance	Total Graduates Employed in the Field
2022	0	91
2023	2	95





#### **Institutional Employment**

Calendar Year	Graduates Employed in the Field who are Employed by the Institution, an Employer Owned by the Institution, or an Employer who Shares Ownership with the Institution	Total Graduates Employed in the Field
2022	0	91
2023	0	95

Student's Initials:	Date:	
Initial only after you ha	ve had sufficient tir	me to read and understand the information.
	License Ex	camination Passage Rates

#### Number of Number of **Number Who** Number who Calendar **Passage Passed First Graduates Failed First Graduates in** Year Rate Calendar Year **Taking Exam Available Exam Available Exam**

2022125N/AN/AN/AN/A2023152N/AN/AN/AN/ALicensure examination passage data is not available from the state agency administering the examination.

Student's Initia	ıls:	Date:
Initial only afte	r you have h	ad sufficient time to read and understand the information.

We are unable to collect data from 152 graduates.



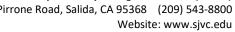
## **Salary and Wage Information**

# Annual Salary and Wages Reported for graduates employed in the field

Calendar Year	2022	2023
Graduates Available for Employment	124	149
Graduates Employed in Field	91	95
\$10,001 - \$15,000	0	0
\$15,001 - \$20,000	0	0
\$20,001 - \$25,000	0	0
\$25,001 - \$30,000	3	1
\$30,001 - \$35,000	17	14
\$35,001 - \$40,000	13	14
\$40,001 - \$45,000	11	9
\$45,001 - \$50,000	7	10
\$50,001 - \$55,000	5	4
\$55,001 - \$60,000	1	1
\$60,001 - \$65,000	7	4
\$65,001 - \$70,000	2	0
\$70,001 - \$75,000	0	0
\$75,001 or More	0	2
Salary Not Reported	25	36

A list of sources used to substantiate salary disclosures is available from the school. To obtain this list, please ask an institutional representative.

Student's	Initials	: D	ate:			
Initial only	after y	ou have had	sufficient tir	ne to read a	nd understand	the information.





# **Cost of Educational Program**

Total Charges for the program for students completing on time in 2022: \$24,863
Total charges may be higher for students that do not complete on time.
Total Charges for the program for students completing on time in 2023: \$26,377
Total charges may be higher for students that do not complete on time.

Student's Initials:	Date:			
Initial only after you ha	ve had sufficient	time to read and	d understand t	he information.





#### **Federal Student Loan Debt**

Calendar Year	Most recent three year cohort default rate, as reported by the United States Department of Education. 1	The percentage of enrolled students in 2023 and 2022 receiving federal student loans to pay for this program.	The percentage of graduates in 2023 and 2022 who took out federal student loans to pay for this program	The average amount of federal student loan debt of 2023 and 2022 graduates who took out federal student loans at this institution.
2022	0%	75%	89%	\$13,445
2023	0%	79%	86%	\$13,496

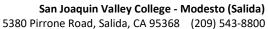
<sup>&</sup>lt;sup>1</sup>The percentage of students who defaulted on their federal student loans is called the Cohort Default Rate (CDR). It shows the percentage of this school's students who were more than 270 days (9 months) behind on their federal student loans within three years of when the first payment was due. This is the most recent CDR reported by the U.S. Department of Education.

Student's Initials: Date: Initial only after you have had sufficient time to read and	d understand the information
This fact sheet is filed with the Bureau for Private Postsecor information you may have relating to completion rates, place passage rates, this fact sheet contains the information as ca	ndary Education. Regardless of any ement rates, starting salaries, or license exam
Any questions a student may have regarding this fact sheet the institution may be directed to the Bureau for Private Pos Suite 225, Sacramento, CA 95834, www.bppe.ca.gov, toll-fr fax (916) 263-1897.	tsecondary Education at 1747 N. Market Blvd
My signature below certifies that I have read and understand School Performance Fact Sheet was reviewed and discusse enrollment agreement.	
Student Name - Print	_
Student Signature	Date
School Official	Date



#### **Definitions**

- "Number of Students Who Began the Program" means the number of students who began a
  program who were scheduled to complete the program within 100% of the published program
  length within the reporting calendar year and excludes all students who cancelled during the
  cancellation period.
- "Students Available for Graduation" is the number of students who began the program minus the number of students who have died, been incarcerated, or been called to active military duty.
- "Number of On-time Graduates" is the number of students who completed the program within 100% of the published program length within the reporting calendar year.
- "On-time Completion Rate" is the number of on-time graduates divided by the number of students available for graduation.
- "150% Graduates" is the number of students who completed the program within 150% of the program length (includes on-time graduates).
- "150% Completion Rate" is the number of students who completed the program in the reported calendar year within 150% of the published program length, including on-time graduates, divided by the number of students available for graduation.
- "Graduates Available for Employment" means the number of graduates minus the number of graduates unavailable for employment.
- "Graduates Unavailable for Employment" means the graduates who, after graduation, die, become incarcerated, are called to active military duty, are international students that leave the United States or do not have a visa allowing employment in the United States, or are continuing their education in an accredited or bureau-approved postsecondary institution.
- "Graduates Employed in the Field" means graduates who beginning within six months after a
  student completes the applicable educational program are gainfully employed, whose employment
  has been reported, and for whom the institution has documented verification of employment. For
  occupations for which the state requires passing an examination, the six months period begins
  after the announcement of the examination results for the first examination available after a student
  completes an applicable educational program.
- "Placement Rate Employed in the Field" is calculated by dividing the number of graduates gainfully employed in the field by the number of graduates available for employment.
- "Number of Graduates Taking Exam" is the number of graduates who took the first available exam
  in the reported calendar year.
- "First Available Exam Date" is the date for the first available exam after a student completed a program.
- "Passage Rate" is calculated by dividing the number of graduates who passed the exam by the number of graduates who took the reported licensing exam.
- "Number Who Passed First Available Exam" is the number of graduates who took and passed the first available licensing exam after completing the program.





- "Salary" is as reported by graduate or graduate's employer.
- "No Salary Information Reported" is the number of graduates for whom, after making reasonable attempts, the school was not able to obtain salary information.



#### STUDENT'S RIGHT TO CANCEL

New students have the right to cancel the enrollment agreement and obtain a refund of charges paid through attendance at the first class session, or the seventh day after enrollment, whichever is later.

Cancellation shall occur when the student gives written notice of cancellation at the address of the College shown on top of the front page of the enrollment agreement. Students can submit this written notice by mail, hand delivery, or email. The written notice of cancellation need not take any particular form and, however expressed, it is effective if it shows that the student no longer wishes to be bound by the enrollment agreement.

If the student cancels the enrollment agreement, the College will not charge institutional charges; however, the College retains the nonrefundable registration fee and may charge for equipment no returned in a timely manner in good condition.

Cancellation of this agreement can occur up to		
Student Name - Print		
Student Signature	 Date	